



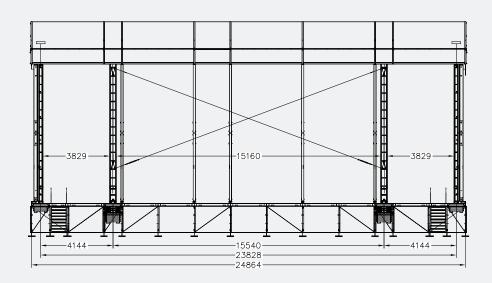
ROOF 25x10

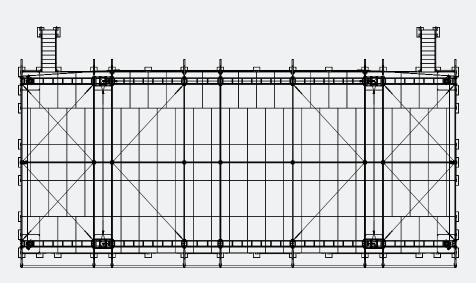
A COMPACT SOLUTION FOR A CROWD UP TO 10.000 PEOPLE

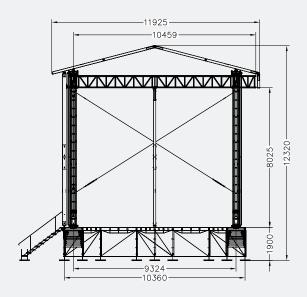


## **ROOF 25X10**









## PROPERTIES

Performance area

Floor height

Clearance

Roof capacity (central area)

PA wings capacity

Floor capacity

> 15m x 10m + covered side wings

> adjustable between 1,9m and 2,4m

> 8m

> 6.000kg equally spread

> 3.000 kg/wing

 $> 500 \, \text{kg/m}^2$